500R SERIES RESPIRATORY BREATHING AIR AIRLINE COUPLINGS

500R SERIES - RESPIRATORY BREATHING AIR

RYCO 500R Series Couplings are designed for Respiratory Breathing Air applications, where breathing air is supplied to the operator via air-line. They comply with the relevant clauses of AS/NZS 1716 "Respiratory Protection Devices".

Disconnection of the Coupling requires two deliberate movements:

- 1. The Nipple must be pushed further into the Female Body.
- 2. While holding the Nipple in, retract the Sleeve. This feature reduces the risk of accidental disconnection.

Additionally, RYCO 500R Series Coupling Nipples have a longer shank than RYCO 500 Series. RYCO 500 Series Coupling Nipples cannot be connected to RYCO 500R Series Couplings.

RECOMMENDED FOR:

Typical Respiratory Breathing Air applications; work in confined spaces, oxygen deficient or toxic areas, chemical processing and spraying, spray painting, rescue equipment, asbestos removal, sand blasting, tank cleaning, and fumigation. RYCO 500R Series Couplings are NOT **RECOMMENDED** for Underwater Diving applications.

An Independent Test Report, showing compliance of RYCO **500R** Series Couplings to **AS/NZS 1716-1994** "Respiratory Protection Devices" is available. This Test Report covers the following clauses of AS/NZS 1716:

Clause 8.3.4 "Connectors and couplings" "All air-line connections shall be of "safety type" i.e. requiring at least two deliberate actions to separate the connection or coupling" and Clause 8.4.6.1 "Strength of (air-line and) couplings".

500R SERIES - SPECIFICATIONS

AIRLINE COUPLINGS				MATCHED CONNECTORS					OSION TANCE	NG	ING	ENED /E	ING	OUCH ATION	Y DUTY	STRIAL NGTH	S VLAVE	LING	
SERIES	BODY	CFM	LPM	200	200S	290	300	400	500	CORR RESIS	LONG	HARD	HARD SLEE	SELF LOCK	ONE T	HEAV	INDUS' STREN	BRAS	STEEL
500R [†]	BRASS	100	2800						500R*										

NOTE: * RYCO 500R Series Couplings are designed for Respiratory Breathing Air applications, where breathing air is supplied to the operator via air-line. They comply with the relevant clauses of AS/NZS 1716 "Respiratory Protection Devices".

500R AIRLINE COUPLINGS RESPIRATORY BREATHING AIR

BSPT FEMALE

BSPT MALE







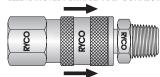
	٤	SUITED	SERIES	5		THREAD/ BARB	BRASS	STEEL
200	2005	290	300	400	500		PART NO	PART NO
						1/4	500R	502R

CONNECTING AND DISCONNECTING RYCO 500R SERIES COUPLINGS


HOW TO CONNECT

SIMPLY PUSH NIPPLE INTO FEMALE BODY ₹ 30

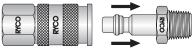
SLEEVE MOVES FORWARD AND CONNECTION IS COMPLETE



HOW TO DISCONNECT



NIPPLE IS RELEASED FROM FEMALE BODY AND DISCONNECTION IS COMPLETE



500 SUPER HI FLOW SERIES AIRLINE COUPLINGS

500 SERIES - SPECIFICATIONS

Al	MATCHED CONNECTORS				ROSION ISTANCE	ING	RING	JENED VE	SING	TOUCH	ry DUTY	STRIAL :NGTH	SS VLAVE	EL PLING					
SERIES	BODY	CFM	LPM	200	2005	290	300	400	500	CORF	LONG	HARI	HARI SLEE	SELF LOCK	ONE OPER	HEA	INDU	BRAS	STEE COUP
500*	STEEL	100	2800						500*		✓	✓	✓	✓	✓				

* **500** Series AIRLINE Couplings cross references with CEJN couplings.

500 AIRLINE COUPLINGS

SUPER HI FLOW

BSPT MALE

BSPP FEMALE

HOSE BARB

AUTOMATIC COUPLINGS







SUITED SERIES						THREAD/ BARB	STEEL	STEEL	STEEL
200	2005	290	300	400	500		PART NO	PART NO	PART NO
					✓	1/4	501	500	545
					✓	5/16			540
					✓	3/8	544	543	541
					✓	1/2	547	546	542

500 AIRLINE COUPLINGS SUPER HI FLOW BSPT MALE BSPP FEMALE HOSE BARB
--

COUPLING NIPPLES







	٤	SUITED	SERIES	5		THREAD/ BARB	STEEL	STEEL	STEEL		
200	2005	290	300	400	500		PART NO	PART NO	PART NO		
					✓	1/8	504				
					✓	1/4	502	503	505		
					✓	5/16			506		
					✓	3/8	551	566	506A		
					✓	1/2	552	570	554		
					✓	SCHL*	517A				

NOTE: SCHL* stands for SCHRADER-LONG.